# EMERGING TRENDS IN STATE POLICY

pluibus hews

SUBSCRIBE RIGHT NOW!

### THE INFLUENCE INDUSTRY TURNS TO THE STATES

State lobbying figures cover only 27 states where yearly data is made public



### POLICY TRENDS TO WATCH

#### **Mental Health**

- 988
- Deaths of Despair
- School counselors

#### Infrastructure

- Roads & bridges
- Broadband
- Electric vehicles

#### **Election Reform**

- Early voting
- Modernization
- Funding

#### Technology

- Data privacy
- Social media
- Artificial intelligence

#### **Economy**

- Recession ahead(?)
- Tax cuts
- Rainy day funds

#### Workforce

- Worker shortages
- Short-term competition
- Long-term training

# VOTERS ARE IN A BAD MOOD

	Favorable	Unfavorable
Dem Party	44%	53%
Repub Party	44%	53%

Is Too Extreme?	Yes	No
Dem Party	51%	47%
Repub Party	52%	45%

Feelings about the way things are going	
Enthusiastic	5%
Satisfied	20%
Dissatisfied	41%
Angry	33%

Which party is too extreme?	
Dems only	38%
Repubs only	39%
Both parties	13%
Neither	7%

American Democracy is	
Secure	30%
Threatened	68%

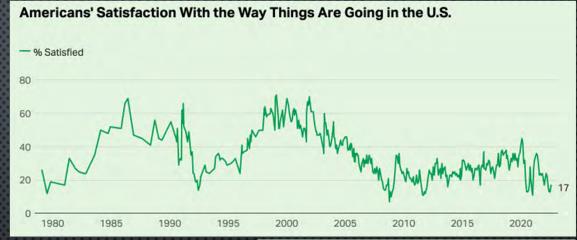
Source: 2022 Exit Polls

## A REALLY, REALLY BAD MOOD

Are you?	1991	2006	2021
Very happy	31%	31%	19%
Pretty happy	58%	56%	57%
Not very happy	11%	13%	23%

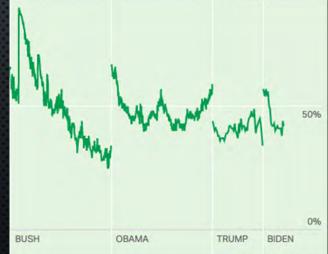
Is life?	1991	2006	2021
Exciting	43%	50%	36%
Routine	50%	45%	59%
Dull	7%	5%	5%

Sources: General Social Survey



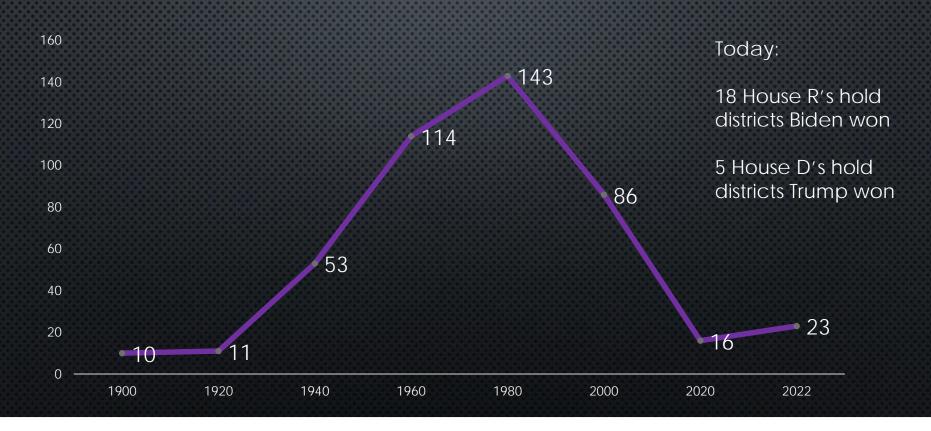
Historical Prez Job Approval:

Since 2004, presidential job ratings have been underwater for 150 of 211 months.



### PARTISANSHIP ON THE RISE

Districts that split votes between presidential and U.S. House elections



# PARTISANSHIP ON THE RISE

Most important issue facing America in...

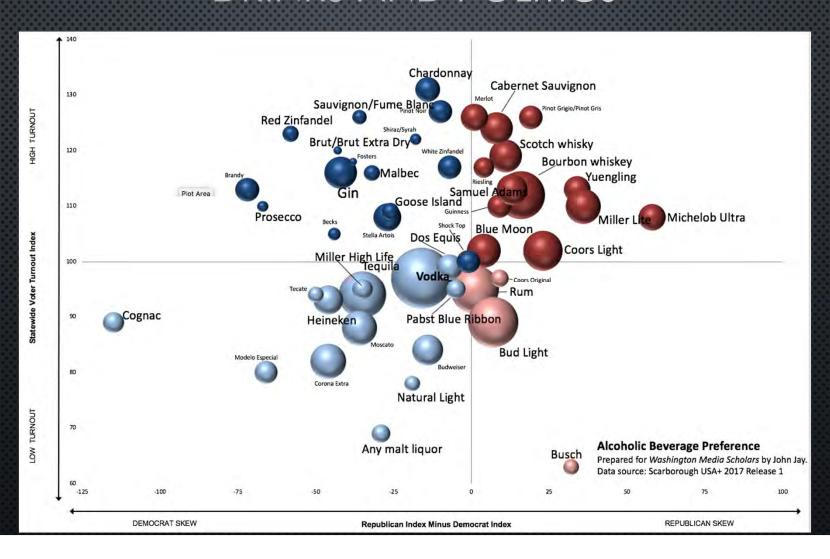
1999 2022

Democrats	Republicans
1. Education	1. Education
2. Health Care	2. Crime
3. Social Security	3. Social Security
4. Crime	4. Morality
5. Medicare	5. Health Care

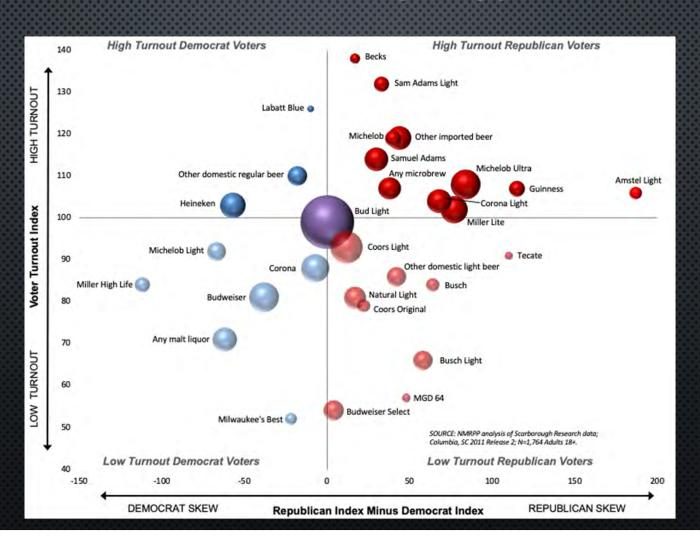
Democrats	Republicans
1. Health care	1. Economy
2. Gun policy	2. Crime
3. Abortion	3. Immigration
4. Supreme Court	4. Size of Govt
5. Climate	5. Voting policies

Source: Pew Research Center

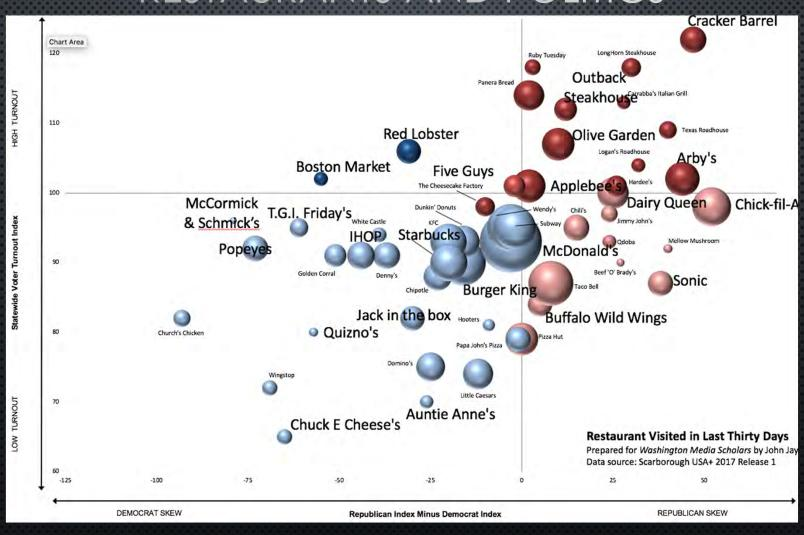
# DRINKS AND POLITICS



## BEER AND POLITICS

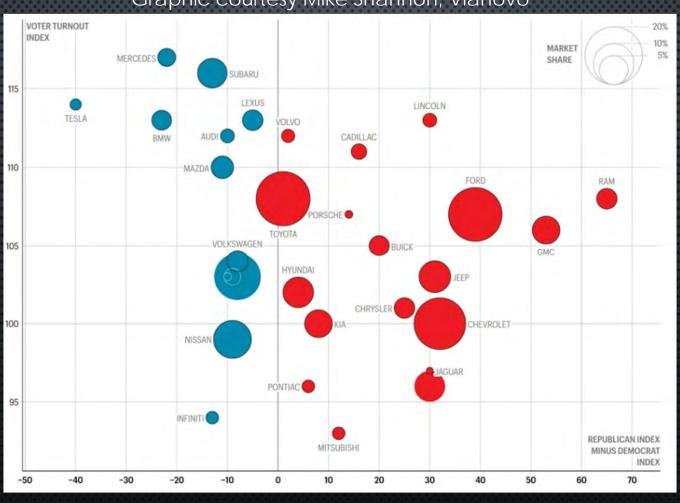


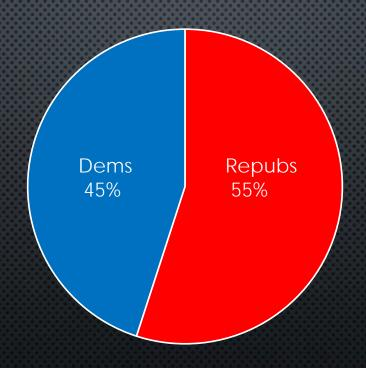
# RESTAURANTS AND POLITICS

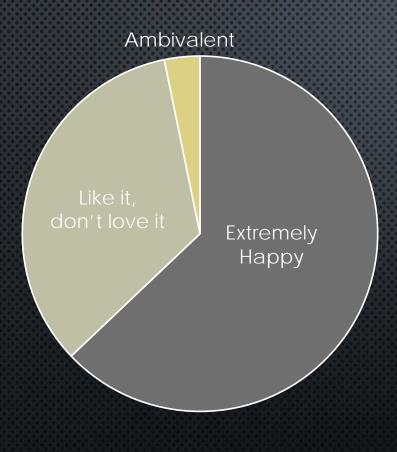


# CARS AND POLITICS

#### Graphic courtesy Mike Shannon, Vianovo





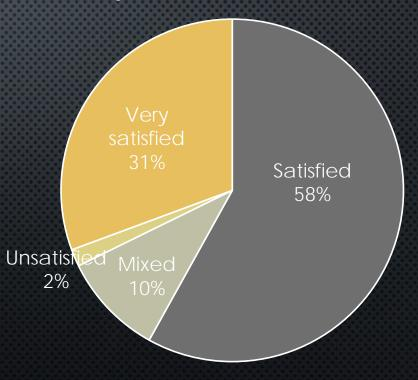


How do you feel about being a legislator?	
Extremely happy	63%
Like it, don't love it	34%
I'm ambivalent	3%

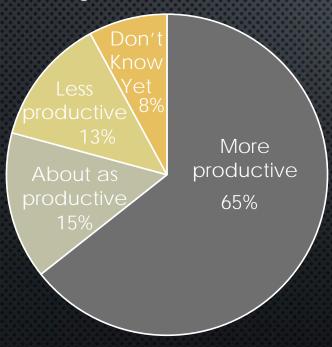
Since entering public service, the job has gotten \_\_\_:



How do you feel about interactions with your own constituents?

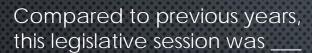


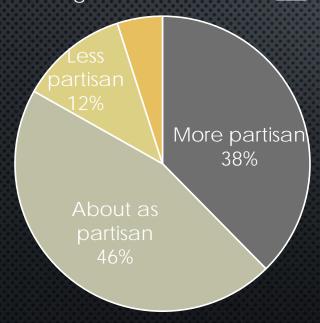
Compared to previous years, this legislative session was \_\_\_\_



Share who said more productive	
Members of a majority party	97.5%
Members of a minority party	2.5%

State	Share who said more productive
Michigan	100%
Indiana	100%
Minnesota	77%
Ohio	50%

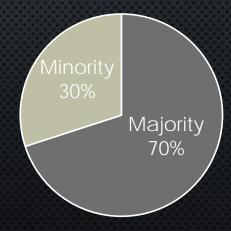




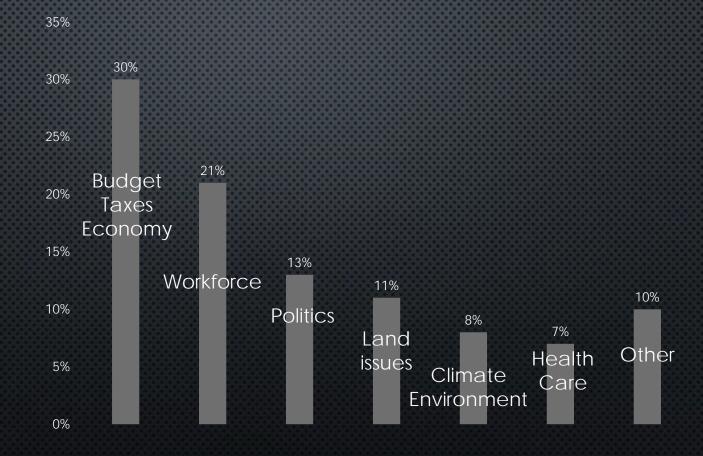
# Those who said sessions were <u>LESS</u> partisan usual



# Those who said sessions were MORE partisan than usual





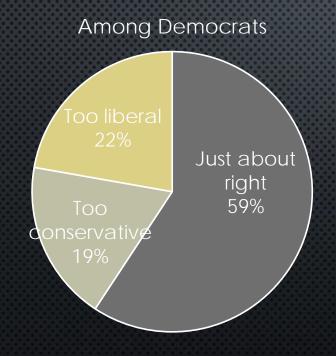


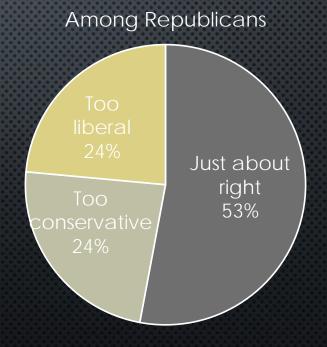
What's the most interesting issue you are working on?

- Lead poisoning prevention
- Reigning in homeowner association powers
- Early learning & child care
- Public/rural broadband
- Human composting

- Autonomous vehicle legislation
- Water funding
- Revitalizing rural communities
- Licensure reform
- Distracted driver education
- Indian child welfare
- Mental health

All things considered, do you believe most members of your national party are:





# THANK YOU FROM

11111bus news

SUBSCRIBE RIGHT NOW!